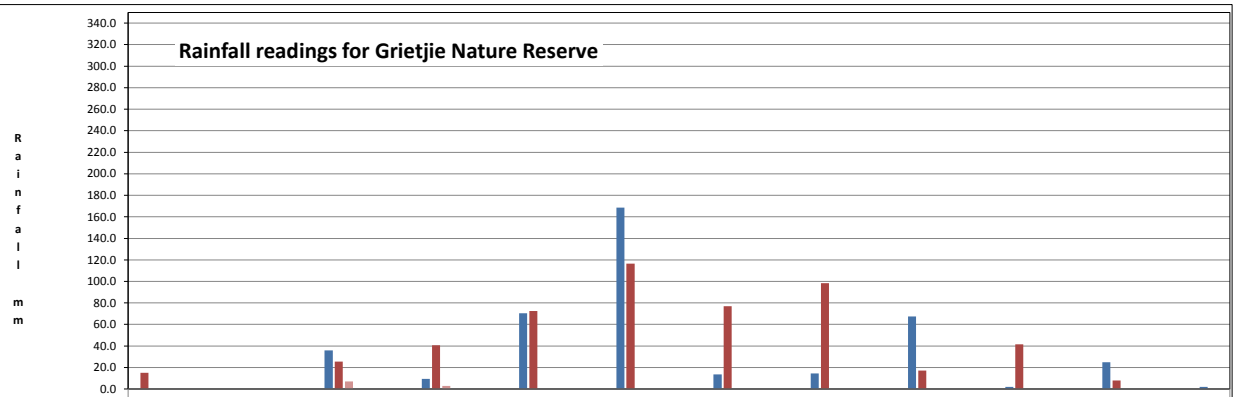

	July	Aug	Sept	Oct	Nov	Dec	Jan	Feb	Mar	Apr	May	June
2015/2016	0.0	0.0	36.0	9.5	70.5	168.5	13.5	14.5	67.5	2.0	25.0	2.0
2016/2017	15.0	0.0	25.5	40.5	72.5	116.5	77.0	98.5	17.0	41.5	8.0	0.0
2019/2020	0.0	0.0	7.0	3.0	0.0	0.0	0.0	0.0	0.0	0.0	0.0	0.0

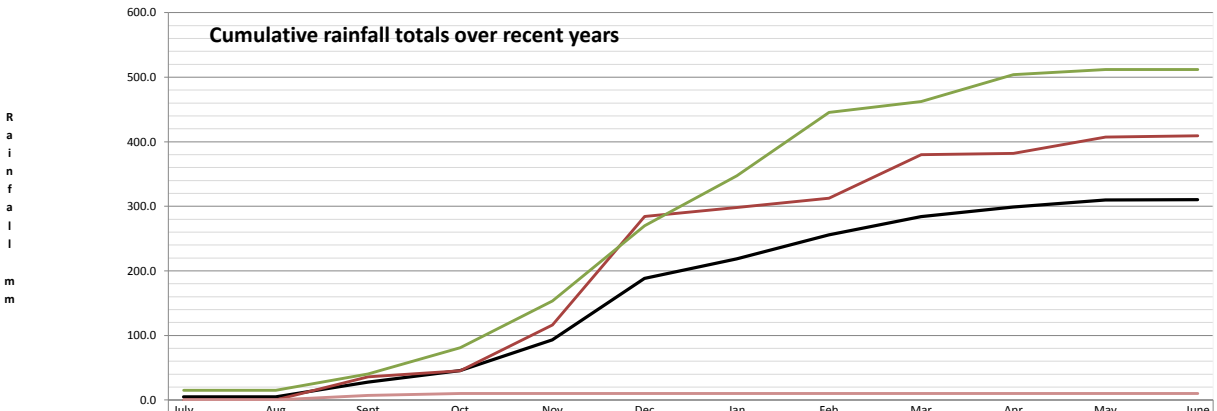
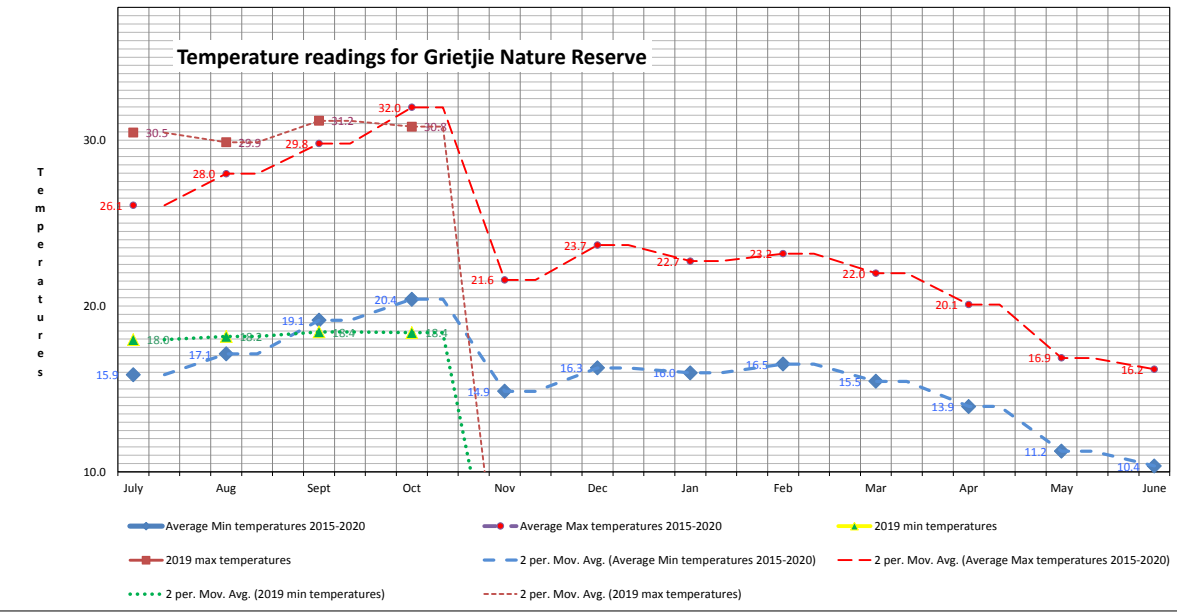
	July	Aug	Sept	Oct	Nov	Dec	Jan	Feb	Mar	Apr	May	June
Average running total	5.0	5.0	27.8	45.5	93.2	188.2	218.3	256.0	284.2	298.7	309.7	310.3
2015/2016 running total	0.0	0.0	36.0	45.5	116.0	284.5	298.0	312.5	380.0	382.0	407.0	409.0
2016/2017 running total	15.0	15.0	40.5	81.0	153.5	270.0	347.0	445.5	462.5	504.0	512.0	512.0
2019/2020 running total	0.0	0.0	7.0	10.0	10.0	10.0	10.0	10.0	10.0	10.0	10.0	10.0